
SHORTCUTT® Valve CE

Sizes: 2- to 12-inch



Bulletin No: **2010.002.01** Date: March 2019





Description

TDW's line of distribution valves includes the SHORTCUTT[®] 500 Valve and SHORTCUTT[®] Valve. All are designed for use with the SHORTSTOPP[®] Plugging Systems for Hot Tapping and SHORTSTOPP[®] Plugging Operations.

These are temporary valves that are used with TDW drilling or tapping machines and SHORTSTOPP[®] Plugging Machines. Their compact size reduces the travel required for the drilling machine's boring bar to make taps. The valves are full opening, permitting passage of TDW drills, hole saws, cutters, plugging heads and completion plugs.

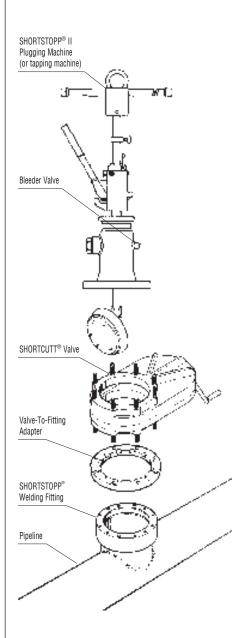
Features

The SHORTCUTT Valve body is constructed of pressure-quality plate. The SHORTCUTT 500 Valves are constructed of machined steel rated CE PED compliant.

The 2" and 3" (DN 50 and DN 80) SHORTCUTT 500 Valves replace the SHORTCUTT 2" and 3" valves to accommodate higher pressure lines. The maxiumum working pressure is 500 psi at 100°F (35 bar at 38°C) or 460 psi at 180°F (31 bar at 82°C).

The SHORTCUTT Valves accommodate 4" to 12" (DN 100 - DN 300) lines. The maxiumum working pressure is 275 psi at $100^{\circ}F$ (19 bar at $38^{\circ}C$) or 265 psi at $180^{\circ}F$ (18 bar at $82^{\circ}C$).

These valve sizes meet ASME Class 150 bolt pattern and are PED Compliant 2014/68/EU with CE stamping.



SHORTCUTT Valves





■ SHORTCUTT[®] 500 2" Valve



■ SHORTCUTT[®] 500 3" Valve



■ SHORTCUTT[®] 4" Valve



■ SHORTCUTT[®] 8" Valve

SHORTCUTT[®] 500 Valves

Siz	е	Weig	jht	
Inches	DN	Lbs.	Kg.	Part Number
2	50	16	7	12346255
3	80	33	15	12346260

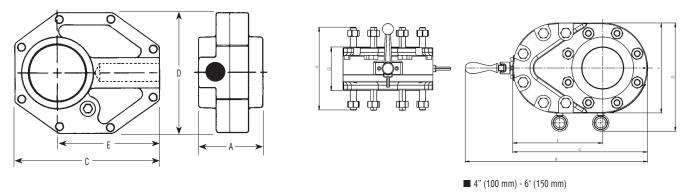
SHORTCUTT® Valves

Siz	e	Weig	Iht	
Inches	DN	Lbs.	Kg.	Part Number
4	100	95	43	12351560
6	150	181	82	12351703
8	200	278	126	12308811
12	300	560	254	12303408

Includes operating handles



SHORTCUTT Valves



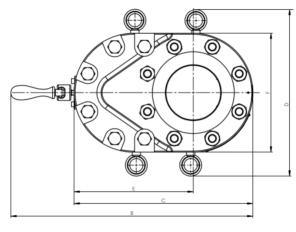
2" (50 mm) and 3" (80 mm)

SHORTCUTT[®] 500 Valve Dimensions — 2" and 3" (DN 50 and DN 80)

Size		A	А		В		С)	E		Во	Bore	
Inches	DN	Inches	mm	Inches	mm	Inches	mm	Inches	mm	Inches	mm	Inches	mm	
2	50	3.35	85			6.625	168	5.625	142	4.56	116	2.219	56	
3	80	4.125	104			10.125	257	7.75	196	6.375	162	3.25	83	

SHORTCUTT[®] Valve Dimensions — 4" to 12" (DN 100 - DN 300)

	SIZE		А		В		С		D		E		F		G		Bore	
Ir	nches	DN	Inches	mm														
	4	100	8.22	209.6	18.26	464.3	13.50	342.9	10.82	274.6	9.00	228.6	9.00	228.6	4.33	110.0	4.12	104.8
	6	150	9.05	230.0	22.95	583.4	18.07	458.8	12.80	325.4	12.56	319.1	11.00	279.4	5.31	135.0	6.12	155.6
	8	200	9.49	241.3	27.00	685.8	22.50	565.2	18.48	462.0	15.47	393.2	13.50	342.9	5.50	139.7	8.06	204.9
	12	300	10.47	266.7	36.65	931.2	32.00	811.2	24.17	614.0	22.44	569.9	19.00	482.6	5.79	147.2	12.12	308.0



■ 8" (200 mm) and 12" (300 mm)

